




evacU8® THE WALKTHRU™ SMOKE BARRIER

WHY IS A WALKTHRU™ SMOKE BARRIER REQUIRED?

SmokeStop evacU8® is a unique patented bi-roller system which has interweaving, overlapped panels as narrow as 600mm wide. Each panel overlaps the other and has its own self levelling bottom ballast system. Evacuees can simply 'WALKTHRU™' the panels which then fall back into place, helped by the patented anti-tangle overlap retention system. The evacU8® curtain is compliant with the Equality Act.

Active Smoke Barriers comprise technologically advanced fire-resistant fabric barriers encased in a compact steel housing. Barriers remain invisibly retracted until activated by an alarm or detector signal, at which time they descend safely to their fire operational position.

To be compliant, Smoke Barriers must be protected from a short circuit and or total power failure, this is achieved with our patented Total Gravity Fail-Safe (TGFS) system. Smoke Barriers will control the spread of smoke in a building and protect the means of escape and create tenable conditions.



- The ever increasing need for tenable conditions for life

- Prevents smoke spreading, threatening life and buildings' contents

- Provides an intuituve means of escape

- Installation is quick and

easy with minimal effort

- Ideal for high occupancy evacuation of buildings

When activated, SmokeStop evacU8® descends at safe controlled speeds in accordance with the Machinery Directive. Evacuees can then approach the barrier quickly, safely and see if anyone is coming the other way. Approved escape signs can show which panels to pass through to avoid collision and tangling. When retracting, the combination of sequential ascent, the re-aligning panel system with the divide and separating bi-roller system ensures a trouble free operation.



PRODUCT ADVANTAGES

- Total Gravity Fail-Safe (TGFS) operation ensures safe rates of descent even following total power loss, wiring, short circuit or system corruption
- Anti-tangle, re-alignment Self levelling bottom and bi-roller overlapping system
 - ballast system to overcome uneven floors
- See through panels are highly translucent for safety



- Unique strip retraction enables safe, consistent rewinding when ascending
- Unique mechanical over ride system for **Emergency Services** (Optional)
- Additional safety escape signage can be applied as directed

- Equality Act compliant

when deployed

Appointed architects Arrol & Snell assigned Coopers to develop a system that would help protect the Cathedral's Undercroft and Treasury from smoke migration in the event of a fire.

York Minster Revealed (YMR) is the UK's largest restoration and conservation project of its kind.

This ambitious transformation of

York Minsters visitor experience

presented the Cathedral with a

number of fire safety challenges

that needed addressing prior to the opening of the Cathedrals

below ground Undercroft and

Treasury exhibition spaces.

YORK UK

The smoke barrier system had to allow visitors to exit the Undercroft and Treasury safely, whilst preventing smoke from entering the main body of the Cathedral, but any system had to be sympathetic to its unique and ancient architecture.

To meet the criteria, Coopers produced and installed four SmokeStop™ evacU8® Smoke Barriers developed to work with the Undercroft's visitor flow and footfall, whilst a traditional SmokeStop™ Smoke Barrier was installed to compartmentalise the Chambers.

- Manufactured by Coopers in the UK under ISO 9001;
- Products supplied are CE Marked in accordance with the Construction Products Regulations and are approved accredited under an Independent Third Party Certification scheme;
- Unique WALKTHRU™ curtain barrier technology; and
- Bespoke development and manufacture

2 WWW.COOPERSFIRE.COM LEADING THE WAY IN FIRE PROTECTION

THE BENEFITS OF evacU8® SMOKE BARRIER

- Small compact headbox easily concealed
- Trouble free operation design features
- Unobtrusive remote controls
- Mechanical override (optional)

SmokeStop evacU8® uses a unique low opacity polymer coated glass fibre fabric for high performance impermeability, crease and abrasion resistance and translucency, which is 'A1' classified, the highest rating for reaction to fire classifications available in accordance with BS EN 13501-1+A1.

SmokeStop evacU8 $^{\circ}$ is CE marked and tested to BS EN 12101-1+A1 and has achieved a D₆₀₀A classification to BS EN 13501-4+A1.

DEPLOYMENT OPTIONS

Standard Deployment

0

Full closure of alternate fabric panels creates clear escape routes



Multistage Deployment



Partial closure of all fabric panels provides initial smoke layer depth protection whilst allowing clear WALKTHRUTM





Full closure of remaining fabric panels provides total smoke protection whilst still allowing WALKTHRU™





Full closure of remaining fabric panels provides total smoke protection whilst still allowing WALKTHRUTM

Signage for illustration purposes only

OPTIONS

The following options are available with the SmokeStop evacU8® system:

MECHANICAL OVERRIDE

- As an optional extra, the smoke barrier can be supplied with a manual override system designed to provide local, manual control of the smoke curtain's deployment and ascent.

The feature allows maintenance teams to turn off th power to the smoke barrier to conduct planned and necessary servicing or maintenance.

TRANSLUCENT FABRIC

- Allows escapees to see the other side of the escape rout therefore being aware of any possible danger and removin the risk of injury.

SIGNAGE

- The fabric panels of the curtain can be easily printed onto displaying any necessary images such as fire escape signs messages or company logos, where agreed by an approve authority.

ALARM SYSTEM

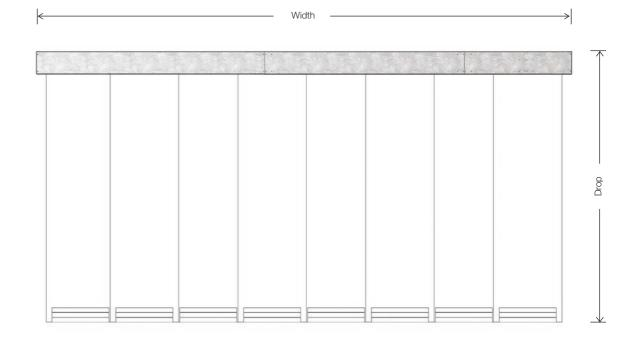
 Can be stand alone with an independent smoke and/o heat detector or connected to a building's existing fire alarm system.

BMS (Building Management System)

- The system can easily be incorporated into any Building

SIZES

Standard Size Range Available (Metres)	Widths up to	Drops up to
Maximum Size	Unlimited	6.7m*



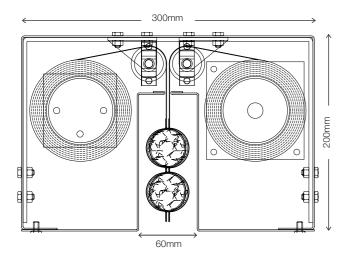
*Coopers has a design solution for any size requirement. Specific heights may increase panel width and overlap, please contact our technical department for further information.

4 WWW.COOPERSFIRE.COM LEADING THE WAY IN FIRE PROTECTION

ACCESS

Access for maintenance is always required through the bottom of the headbox along the entire width of the SmokeStop evacU8® barrier. This is achieved by removing the bottom panels on both sides of the headbox as illustrated below.

(Remember, regular service and maintenance is a legal mandatory requirement)



The maximum drop available from the headbox illustrated left is 4m.


For a drop between 4m and 6.7m a 350mm x 250mm headbox is required.

COMMON APPLICATIONS

- Underground Rail Stations
- Airports
- Stadiums
- Museums
- Office Blocks
- Cinemas
- Shopping Centres
- Libraries
- Universities
- Schools
- Hospitals
- Restaurants



CONTROL OPTIONS



PRODUCT SPECIFICATION

The complete system is CE Marked in accordance with the Construction Products Regulation (305/2011), as required by the CE Marking Directive (93/68/EEC), when tested in accordance with BS EN 12101-1+A1:2005. System is classified as D₆₀₀A in accordance with BS EN 13501-4:2007+A1:2009. The complete system is also classified to DA to BS ISO 21927-1:2008.

EFP™ 2/600/T is a tried and tested smoke fabric. The base fabric is glass fibre with a specially formulated low opacity and fire retardant polymer coating to allow some visible light to pass through.

The fabric is additionally tested to BS EN ISO 1716:2010 and is classified to 'A1' in accordance with BS EN 13501-1:2007+A1:2009. Fire propagation to BS 476 6:1989+A1:2009 and surface spread

of flame to BS 476-7:1997 to achieve National Class '0' in accordance with A13(b) Approved Document B 2006 Edition 'Fire Safety' to the Building Regulations 2000 England and Wales.

DON'T BE LIABLE

Smoke Barriers are legally required to be CE Marked under the Construction Products Regulation. They must be fail safe in the event of total mains, wiring, short circuit and/or system corruption.

Coopers Fire, with their unique patented Total Gravity Fail-Safe (TGFS) system, are the only supplier with Independent Third Party Certification by a UKAS approved certification body, and CE Marked as fully compliant with BS EN 12101-1:2005+A1:2006.

CONTROLS SPECIFICATION

POWER SUPPLY

230V AC 50Hz dedicated supply via all pole isolator

BATTERY BACK_UP
2 x 12V 7A/h lead acid batteries

ALARM SIGNAL

Normally closed volt-free contacts.

Open on activation

TEST FACILITY

Zone Control Panel (ZCP) located on front of Power Supply Unit (PSU)

DISPLAY

Power ON, Alarm ACTIVE and Alarm OFF status LED's on ZCP

POWER SUPPLY UNIT -

Panel Size

400mm(w) x 500mm(h) x 210mm(d)

QUALITY ASSURANCE AND CERTIFICATION





MEMBERSHIP







CPD ACCREDITATIONS









6 WWW.COOPERSFIRE.COM LEADING THE WAY IN FIRE PROTECTION

For information, to get a quote or to book a CPD workshop

Please call:

+44 (0)2392 454 405

or E-mail: info@coopersfire.com WWW.COOPERSFIRE.COM

© Coopers Fire Ltd. All content and products are copyright of Coopers Fire Ltd. Registered in England Number: 2010274. Multiple patents granted and pending.

Coopers Fire Ltd, Edward House, Penner Road, Havant, Hampshire, PO9 1QZ United Kingdom

Phone: +44 (0)2392 454 405 Fax: +44 (0)2392 492 732 Email: info@coopersfire.com Web: www.coopersfire.com Coopers Fire Ltd has a policy of continuous product improvement.

As such we reserve the right to change design and specifications without prior notice.

Please check our website for the latest information

Series 2 v06 April 2018

